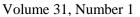


THE BROADAXE

NEWSLETTER of THE SHIP MODEL SOCIETY OF NEW JERSEY *Founded in 1981*



MINUTES OF THE REGULAR MEETING January 22, 2012

The meeting was called to order at 7:30 by **<u>President</u> <u>Ruggiero</u>**. We had 24 members in attendance. No visitors or guests were present.



Tom reported that the December auction was very successful and the clubs share of the proceeds was significant. <u>Ken Schuetz</u> will report on the financial side of the auction in due course. Tom also thanked <u>Sally</u> and <u>Tony Alworth</u> for the use of the Aardvark quilt shop for our monthly Saturday work sessions. Finally Tom mentioned each member's obligation to be current with the payment of dues. Our annual dues are not high and no member should ignore his/her responsibility to pay. Dues are payable each June. Members who are delinquent will be given a reminder of outstanding dues. Please bear in mind, that if the dues are not paid, you will be dropped from the club's rolls.

TREASURER'S REPORT

Ken Schuetz gave a brief report on the status of the club's funds.

Ed. Note: On behalf of the membership, I want to wish **Larry Friedlander** a speedy recovery. I also want to thank **Tom McGowan** for acting as our temporary Secretary until Larry's return. The Secretary is

January, 2013

responsible for taking minutes at the meeting and providing the content for the Broadaxe. Thanks Tom!



Hats: \$15, mugs \$4, buy some.... Please! All proceeds go to supporting the club!



MEETING CANCELLATIONS

There was some confusion about cancelling our meetings due to inclement weather or any other event (tsunami, earthquake, the end of life on earth as we know it or any other minor catastrophe). The Executive Committee will work out a new calling routine, which will entail the use of emails.



JOINT CLUB MEETING

The annual joint club meeting will be held in New London on April 27. The Long Island club is this year's host. The attendance fee is \$35.00 including a fabulous lunch. Applications are available on our web site. Members are requested to sign up early as doing so is of great assistance to the hosting club in terms of getting a handle on total attendance as early as possible.

http://www.shipmodelsocietyofnewjersey.org/whatsnew.php

As a member of the joint clubs, we will be required to host a round table demo of some aspect of modeling. We ask our membership to please consider volunteering for this duty.



ANNUAL DINNER



http://bahrslanding.com/virtualtour.html

The Spring Dinner will be held April 13 at Bahrs Landing in Highlands, NJ. <u>Mason Logie</u> is organizing the event and regrettably he is not at this meeting. The cost will be approximately \$40.00 per person, with a cash bar. A nominal deposit will collected from those interested in attending the event. The deposit amount and collection date will be announced. We should have a great time and we will be able to see many of Henry Schaeffer's models which he donated to Bahrs a few years ago. Be There!

VERY IMPORTANT ISSUE

A new issue has arisen since the last meeting which is important to all members and is therefore being raised in this report. We have been informed by the library management that our meetings must end by **9:00 pm**, **rather than 10:00 pm**. This is due to some changes in the work rules for the janitorial staff and budget issues within the library. Our decision is whether we can live with a **two hour meeting**, **7-9** or is some other change necessary, most significantly, a change of the meeting place. For now, please pay attention to the scheduling times of meetings as put out in the minutes or on the web site or emails.

MODEL SHIP WORLD

<u>Chuck Passaro</u> runs the website *Model Ship World*. He has agreed to set aside some space on the site for group build logs. Hopefully, when we have selected a new group build project we will document our progress on Chuck's site. Chuck has extended this offer to all the groups in the United States. One of Chuck's goals is to use the model ship world membership list as a source of new club members. He has identified more than 280 ship

modelers who live in New Jersey who are not members of our club. Chuck hopes that his efforts will reverse the decline in club membership. One factor that might be stopping prospective modelers from joining clubs is the fear that their work will not be "good enough". Build logs with photos of works in progress might help assuage those concerns. We should be making it clear that novices are welcome. <u>Mason Logie</u> suggested that we join the website "meet up.com" as another way of attracting new members. <u>Tom McGowan</u> would like to see more affairs where club members interact with members of the visiting public. <u>Tom McGowan</u> and <u>Jeff Fuglestad</u> agreed to get together to work on setting up a modeling demonstration/exhibit.



WEBSITE & LENDING LIBRARY

Website: http://www.shipmodelsocietyofnewjersey.org/

Lending Library:

http://www.shipmodelsocietyofnewjersey.org/clublibrary.php



Page 2 of 12



Hambeship and Meetings. Broadace Online. Chill Roscy. Brig Nodel Dallery. Whata New?? Featured Midel

Club Library - The Ship Model Society of New Jersey

Neutral History Books - Neutral Fiston Books - Ship Modeling Magazines - Neutral History Magazines Woodworking Magazines - Ship Modeling Books - Non-saling Ship Model Plans - Ship Modeling Books - Important Links

Downloads Page

Download Articles

Sharpening Chinels - sy mover theory

Model Painting - by Norwar F Starson II Resin Casting Made Easy (one part molds) - m

Isonolas F. Stance II Scales for Ship Models - by Notesta F. Stance II

Metal Blackening - by Bob Filcowski

United States Navy Brig Eagle - sy Keen James

Craman of Talas AMI University

Building A Ship's Slore - Har Verterary

Building a Capstan - Allen Verlinsry

Metal Blackening Products - Pat Universe

Building a Ship's Wheel - Alas Vedenary Using Sculpey for Ships Ornamentation - Deck

Passare

Intermediate techniques for improving yard defails - Chuck Passer

Forming 1/000 scale lifeboats in Styrene - Michael Outral

Making ship model ornamentation from Fimo or Sculpey by Chuck Passaro Contised the etiste.



UMITED EDITION KIT FROM THE 2012 NORTHEAST CONFERENCE

Download the instruction for Chuck's Pinnace kit in full 18th Century Longboat color HERE. If you have any questions :

Download Books Steet -- The Art of Rigging Biddlecombe 1848 -- The Art of Rigging Download Plans Plans to build a 26' Longboat using Hits -3/16' scale -- Duck Passes Download planking fan template

and PowerPoint presentation on PLANKING

planking presentation planking fan

- Chuck Pesters

Download the new Shipmodel display form

This is the model display form the club will use when having a show at a local library. It will have all of the info about the ship you built like historical linb and building details. The line is a Moroacet word like After you fill it out, you should email it to <u>Shive Maccinito</u>. Citick Here to download the display form



16th Century Longboat If you have any questions please email Chuck by clicking here. Click Here to download the PDF instructions in full color Click here to the painted histers

http://www.shipmodelsocietyofnewjersey.org/downlo ads.php

Click on the links above to find out what resources are available.



TECH SESSION

Tonight's Tech Session addressed the sharpening of chisels. Three members gave the presentation. <u>Michael</u> <u>Storch</u> had his large collection of water stones and sharpening jigs while <u>Tom Mc Gowan</u> and <u>Barry Rudd</u> had their Veritas stone pond, honing guide and water stones. They reviewed the basics about sharpening and the importance of using very sharp tools in our work. Michael gets his water stones from several sources [see resources below] but the basic equipment is available from Lee Valley for about \$200.00. Check out <u>http://leevalley.com</u>. They put out a great catalog. While the initial cost may seem a bit high, the tools are

Within the allotted time the presenters sharpened as many member's chisels as possible. Overall it was a sharp Tech Session.

first class and will do a great sharpening job.





Page 3 of 12



Home Mambership and Meetings Broadaws Online Club Roley Ship Model Darley Whats New?? Featured Model

Club Library - The Ship Model Society of New Jersey

You must be a memeter of the Ship Model Society of New Jersey in order to being from this library

Shio Modelina Booka - Mautoai Ficton Booka - Shio Modelina Madazinea - Nautoai Heltov Madazinea Woodwonana Magazinea - Salino Shio Plana - Non-saling Shio Model Plana - Cownoodo - moortant Linka

Grits

Description

Medium Coarse Stones

Finish Stone

Polish Sto

Sharpening Chisels

Chirel Angles: A Raile of Thanh is that 20-35 degrees is for paring (packing), 25-30 degrees is for general all-round turk, and 20-35 degrees for heavy work truth as pounding). Why are been angles different?

Wey are been angles different? So the carting adja taxis longer in use — it's a compression. The fine the carting adja, the final and direct the cart, and the been done the direct adja, the final care direct the cart, and the been done on the linking of the steal used to hold its adja codes, those conditions. Paring classific amproved with shallow breaks, 13 to 20 degrees, for didatate use. Use a smallet on them, and you'll break down that files degree quickly and B forced to the appear to the stead of the stead of the stead of the stead to of the Monte classific, at contrast, are pravid specifically for malifet use and have steep beerks [20 to 20 degrees or more, but a run, den't have too well for paring. Breach and finance classific are compressions to do both and and france wheth any the steep steel of that many for ense efficient dooppeng. It then sums alightly by manufacturer because of the steel steet standarms trues. There are seen fittismic paring, then discuss that the steep steel of that many for ense efficient dooppeng. It then steeps the of the steeps of the steep beer have been done the carting degree the dogs. But the tamper the truing angle must the to priver chipping the dogs. But the laminate with two years et al. the carting degree and additue toop bio found its some of the Western degree tools and most, fugurasts tools.

 Immanded tools.
 Immanded tools.

 Addet arew chanking aren't sold with "incordency" or "incord" break and do to the mone boort's or time of the sold with "incordency" or "incord" break and tools.

 Addet to the mone boort's continues of the sold with "incordency are used or not. A secondary continue of the sold with and the discipled during the sold with a sold with "incordency are used or not. A secondary continue of the sold with a sold with "incordency are used or not. A secondary continue of the sold with a sold wi

Bob Smalter from

annali Casa Faran Yog vywy annalizani ng mentanal pigʻabit? Annae vy Visian China pigol

http://www.shipmodelsocietyofnewjersey.org/sharpenin g-chisels.php

If anyone has an idea for a tech session or would like to make a presentation please contact **Chuck Passaro**.

Ø A CONTRACT

SHOW AND TELL



Don Otis brought along his models of the 1/8th *Mayflower II* (all three of them). Two are for grandchildren and one is for his daughter's third grade class. All are from Model Expo, one being <u>Chuck</u> **Passaro's** revision of the original kit. The other two are Chuck's newly designed plank on bulkhead kit. http://www.modelexpo-online.com/product.asp?ITEMNO=MS2020



Tom Ruggiero showed his *Hannah* (one of the Hannah Group). He has finished the deck beams and will move to the cap rails next. Tom does not plan to rig the model.



Page 4 of 12



Jim LaVelle had his *Bluenose* model, another work in progress. Jim will mount a dory floating alongside the ship. Quite neat.



<u>Ray Vernon</u> exhibited his completed model of the brig *Syren* from Model Expo. His work was extremely good.





<u>Richard La Rue</u> brought another work in progress being his1/8th model of the schooner *Elsie* which he is building from the kit but with some scratch modifications. He has detailed the dory and added a propeller.









Page 5 of 12



Tony Alworth also had his *Syren* which we have previously seen. Tony brought it along to help others see the completed model as part of the group build discussions.



★

Finally, <u>**Chuck Passaro**</u> showed us his prototype model of an 18^{th} century English pinnace. The boat is 21 feet in length which produces a model of about 12 inches.



Note: This is the model selected for the next group build and which eventually will be sold by Model Expo.



HANNAH GROUP

The end of the Hannah group is approaching. Some 5 or 6 members are nearing completion of their fine work on this model and it appears to be the right time to look about for a new project. Tom Mc Gowan spoke in favor of a group build of the brig Syren while others favored building the new pinnace designed by Chuck Passaro and which will be sold by Model Expo in the near future. At the meeting we had two fine renditions of the Syren by Messrs.Tony Alworth and Ray Vernon. Chuck also had a prototype model of the pinnace which we could convert to a semi-scratch project. The kit will use basswood planking but the group could go over to box-wood. The membership chose to go with the pinnace as a relatively short term project but one which will teach some new skills. Some 15 members opted for the pinnace. This project will create a new and vibrant group of builders. We probably will start during May.

The next Hannah Group Meeting will be held on Saturday, February 23, at Tom McGowan's house. The meeting starts at 10 am.

Page 6 of 12









AARDVARK WORKSHOP

We continue to meet at the Aardvark Quilt shop, (48 Speedwell Ave. next to the Plaza Restaurant) in its classroom space on the third Saturday of every month. The room is available from 10 in the morning till two in the afternoon. The date of the next meeting/get-together is Feb 16^{th} .

Please bring something to cover the tabletop and to clean up. Thank you **Tony** and **Sally Alworth**!

Aardvark Quilt shop, 48 Speedwell Ave. Morris Plains, New Jersey 07950 [next to the Plaza Restaurant]





Page 7 of 12





Pure and total concentration...a modeler in his element.



CANDID SHOTS





Page 8 of 12

FEATURED MODELS OF THE MONTH: Jim LaVelle's Bluenose & <u>Richard La Rue's</u> Elsie





Page 9 of 12

Please keep the secretary informed of any changes so that the roster can be kept current. If you would like a printed copy of the roster please send a SASE to the secretary (address at the end of the Broadaxe) and one will be mailed to you. Rosters are also available at the monthly meetings.

The meeting was adjourned at 9:45.

The **'BROADAXE** is published monthly by The Ship Model Society of Northern New Jersey, a nonprofit organization dedicated to teaching and promoting ship modeling and maritime history. Membership dues are \$25.00 for the first year and \$20.00 per year thereafter

Visit our Web Site at:

http://<u>www.shipmodelsocietyofnewjersey.org</u> where a Web version of the *BROADAXE* can be found. The *BROADAXE* is distributed by both US mail and e-mail in PDF format.

Regular meetings are held on the fourth Tuesday of every month at 7:30 P.M, at the Millburn Free Public Library, 200 Glen Avenue, Millburn, New Jersey. Guests are always welcome.

Contributions to the *BROADAXE* are always welcome, and SMSNNJ members are encouraged to participate. Articles, shop hints and news items may be submitted directly to The Editor as typed manuscript or electronic files, either on discs or by e-mail. Handwritten notes or other materials will be considered depending on the amount of editing and preparation involved.

The **Broadaxe** is written by <u>Larry Friedlander</u>, edited by <u>Michael Storch</u>, and distributed by <u>Chuck Passaro</u> and <u>Ollie Ericksen</u>.

Your ideas and suggestions are always welcome in the Broadaxe. Please submit them to **Larry Friedlander**.

Direct All Correspondence To:

BROADAXE EDITOR

Michael Storch, 115 Virginia Ave., Clifton, NJ 07012 (973) 472-3232 E-mail: <u>mstorch@stro.com</u>

OFFICERS

Congratulations to our newly elected officers:

PRESIDENT: Tom Ruggiero 54 Peach Orchard Drive, East Brunswick, NJ 08816 (732) 257-6063 Email: <u>Ruggierotp@aol.com</u> Trugs@comcast.net

VICE PRESIDENT: Chuck Passaro

E-mail: cpassaro@verizon.net

TREASURER:

Ken Schuetz 34 Oak Drive, Roseland, NJ 07068 (973) 226-9004 E-mail: <u>knschuetz@verizon.net</u>

SECRETARY:

Larry Friedlander 112 Holiday Lane, Rivervale, NJ 07675 (201) 666-6984 E-mail: Twomai@gmail.com

WEBMASTER:

Chuck Passaro E-mail: <u>cpassaro@verizon.net</u>


Page 10 of 12

THE BROADAXE NEWSLETTER THE SHIP MODEL SOCIETY OF NEW JERSEY

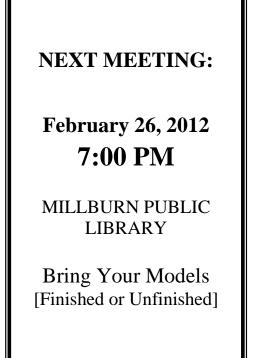
Founded in 1981

Volume 31 Number 1

Newsletter Editor Michael Storch 115 Virginia Ave. Clifton, NJ 07012



January 2013



Page $11 \ \mathrm{of} \ 12$

* * Hold the date * * Saturday, April 20, 2013 The guild will present its annual spring Ship Modeling Seminars At the Houston food bank conference center Houston food bank conference center Houston, texas

FEATURING SPECIAL BEGINNER/INTERMEDIATE WORKSHOPS

This edition of our popular educational event should more accurately be called a Workshop rather than a Seminar. In response to your requests we have put together a set of hands-on practical sessions where you can try out the techniques that you will hear about during the classroom presentations. You also said that there were not enough topics for the beginner/journeyman modeler, and we have done our best to meet that need.

As of this writing the program is planned to include popular author Kurt Van Dahm, who will explain how you can end up with a museum quality model even if you start from a less than perfect kit. He is also an expert on the airbrush, and will bring in his equipment and let you play with it. Chairman Dan Pariser will reveal some of the mysteries of rigging, and then you can practice his tips for serving a line, stropping a block, and tying a clove hitch into a ratline. Other talks may cover the planking of a hull, with a hands-on demonstration of spiling, that most baffling of techniques. The final schedule will be circulated through the Guild's email system and to the clubs as we get closer to the date.

Houston is a short flight from anywhere in the central USA and has a surprising amount of maritime landmarks, including the battleship USS Texas and the Houston Maritime Museum. A short day trip to Galveston brings you to the restored bark *Elissa*, if you want to make a weekend of it. A packet of information, directions, and recommendations for local hotels and restaurants will be sent to you when you register.

Your cost, including continental breakfast and lunch, is \$75. You can find a registration form on our website at <u>www.theNRG.org</u> or call the home office at 585-968-8111.